Process LRP Orders

How to process your LRP order **Processing your LRP order before the scheduled autoship date.**

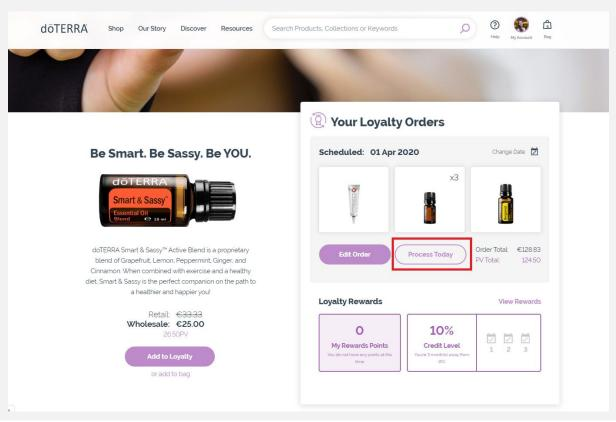
Processing LRP order early

There are several different ways you can process your LRP order before the scheduled auto-ship date:

- 1. Through the homepage
- 2. Through the "My Account" tab in the header

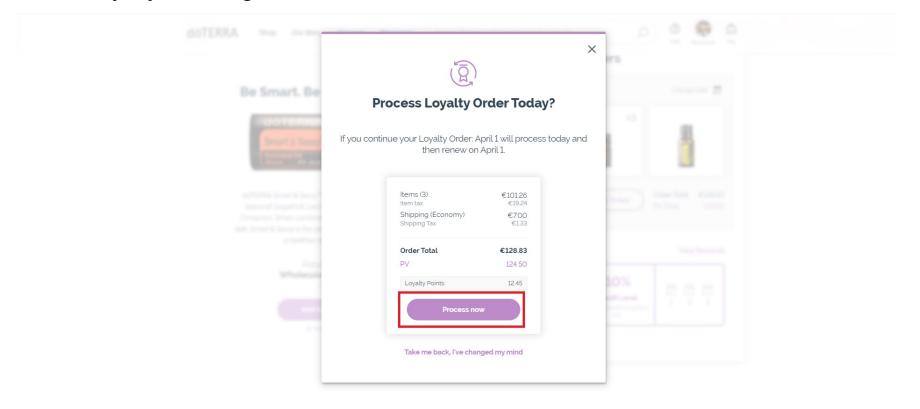
1. Through the homepage

- Make sure you have reviewed your order, and that you are ready for your order to be shipped.
- On the homepage, click on the button that reads "Process Today".



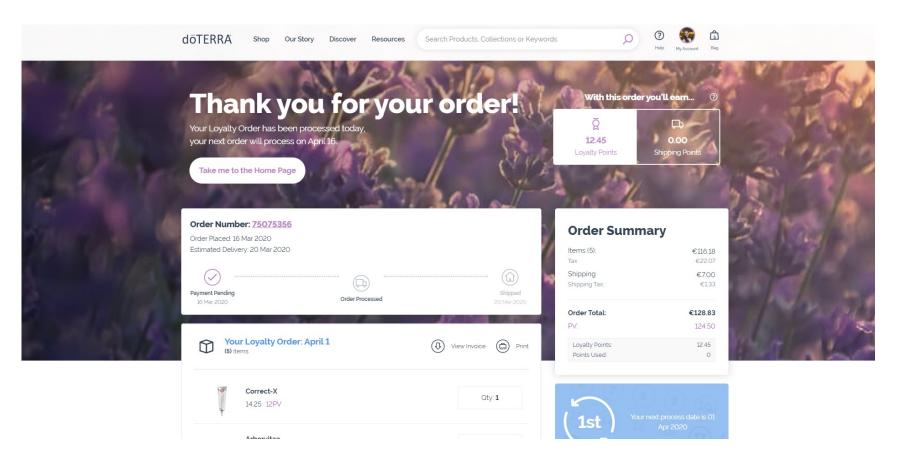


 Confirm that you wish to process your Loyalty Order early by clicking on "Process now."





• A confirmation screen will appear indicating that your order has been successfully processed.

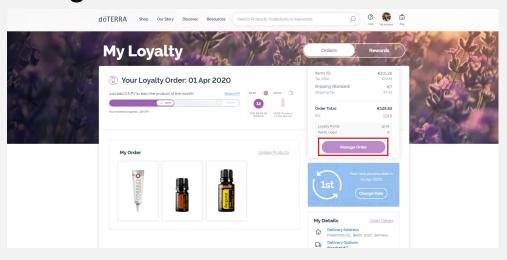


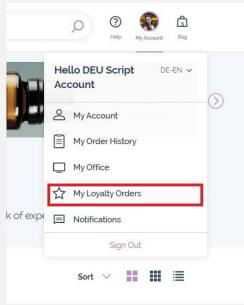


2. Through the "My Account" tab in the header

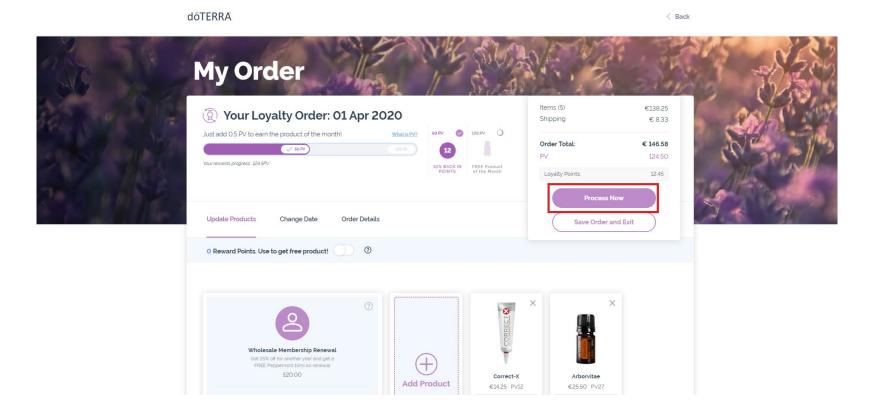
Click on "My Loyalty Orders" under "My Account" in the header.

Click on "Manage Order".









- Review your order, as well as shipping details and payment methods.
- Click on "Process Now".



 A confirmation screen will appear indicating that your order has been successfully processed.

