



How to Share

Sharing dōTERRA is simple and fun, whether it's with someone you know or someone new!
Discover more about these three sharing steps in the following pages and begin changing lives.

Step 1: Love


Use dōTERRA products and unlock the power of your story.

Step 2: Share

Share doTERRA in meaningful ways and impact the lives of those you share with.

Step 3: Earn

Experience the generous rewards that come from simply sharing.



Ine :	first step to	o sharing is t	o focus on the	products you	love. Make a	list of your top	three favourite	product
ı								
2								

Now, think of five people who'd benefit from those naturally sourced solutions.

Person	Need	Product
1	1	1
2	2	2
3	3	3
4	4	4
5	5	5

Capture Your Story

Telling your story is the most impactful way to share. Write down answers to the following questions as you reflect on your experiences with doTERRA® products.

Before dōTERRA was part of your life, what wellness concerns were you or a loved one dealing with
How did you get started with dōTERRA products? What were some of your first positive experiences
How have dōTERRA products changed your wellness habits and daily routines?
Combine your answers into a simple, memorable paragraph or two to capture your story. Place it whou'll see it often—like on a mirror, fridge door, or phone wallpaper—to remind you why you love to sand what to say when you do.

Step 2: Share

Opportunities to share come every day, whether at social gatherings, sporting events, or even grocery stores. Telling your story and offering positive product experiences lead people to say yes to invitations to learn more. Below are four easy and effective ways to share.



Share Your Story

People like hearing about positive experiences. Refer to your story from before and employ the following tips when sharing your story.

Story sharing tips:

Use the products daily. The more you use your favourite solutions, the more experiences you can offer to others.

Use the products wherever you go. Using your favourite products when you're around others gives them the opportunity to notice and ask questions.

Share with love and compassion. Ask questions, focus on understanding what they're experiencing, take interest in their needs, and find the right time to share your story and solutions.

Share your unique link and your friend receives their first year of membership for free, a \$42 value.

Share a Product Experience


Immediate product experiences offer glimpses into the benefits of doTERRA® products, allowing people to personally experience them with you.

Experience sharing tips:

Diffuse essential oils. You can introduce guests to the world of essential oils simply by diffusing them in your home, creating positive aromatic experiences and stirring curiosity.

Carry the products with you. Be attentive to others' needs and connect them to doTERRA solutions in the moment. For example, offer Peppermint Beadlets after a company lunch as a breath freshener.

Build relationships. Take time to know people and form genuine connections. When you create authentic bonds with others, they'll be more open to what you share.





Share a Sample

Samples give people a way to try dōTERRA® products by supplying them with enough for one or more applications.

Sample sharing tips:

Personalize the samples. It's as simple as identifying a need and matching it to a specific solution you love and have on hand, like On Guard® Mist to help keep your hands clean on the go.

Sample the products that quickly make an impact. Deep Blue®, Easy Air® or On Guard®, Wild Orange, and Peppermint are great options for effortless yet powerful sampling experiences.

Use dōTERRA prepackaged samples. Deep Blue® Rub Lotion Sample packets are so easy to share. Or you can create a smaller size of your own essential oils for easy travel and quick use.

Share Virtually

Expand your reach beyond in-person interactions. People are receptive to and often watch content from email links and social media posts.

Virtual sharing tips:

Share links. Offering educational content, videos, podcasts, webpages, social media posts, and images sparks interest.


Share your journey. Post about your product experiences and favourite essential oils on social media or a blog. Photos, testimonials, and top tips are all excellent ways to prompt engagement.

Engage with your audience. Regularly interact with followers and respond to comments. Building connections online fosters trust, making your shared product experiences more impactful.

Refer and Redeem

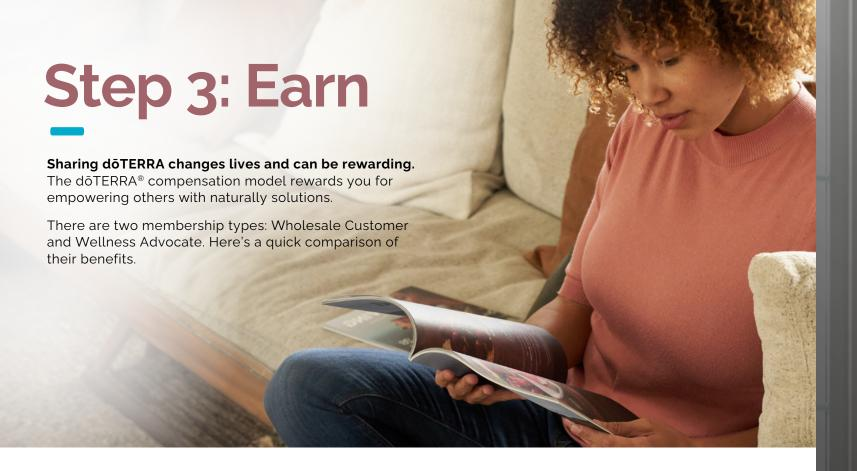
When friends and family use your unique link to place their initial order, they receive their first year's membership for free, a \$42 value. As a thanks for referring your friend, you'll receive 20% of their first order in dōTERRA dollars.

Just log into your account, copy your unique link, and share!



can create a smaller size or your own essential one for easy travel and quick ase.

9



Membership Benefits	Wholesale Customer	Wellness Advocate
Saves 25% off retail prices	•	•
Earns 10–30% Loyalty Rewards Program (LRP) Points	•	•
Can qualify for free shipping	•	•
Can qualify for free product of the month	•	•
Free 15mL Peppermint essential oil with Membership Renewal	•	•
Can earn doTERRA dollars with Refer-a-Friend	•	
Can access easy-to-use referral links	•	•
Can qualify to earn select bonuses		•
Receives a personal doTERRA website		•
Unlocks full earning and compensation opportunities		•
Can qualify for incentive trips, retreats, and summits		•

Consider what kind of compensation you'd like to receive.

Wellness Advocates

Can qualify for multiple compensation opportunities:

Retail: 25% markup profit on retail sales.

Fast Start: Paid weekly on new member volume for their first 60 days.

Power of 3: Paid monthly based on structure.

Unilevel: Paid monthly based on Organizational Volume (OV).

Leadership Pools: Paid monthly to qualifying ranks.

Wholesale Customer

Earn 20% in doTERRA dollars from your friends' first orders through the Refer-a-Friend program using your unique link.



Scan the QR code to learn more about doTERRA compensation.

* Refer-A-Friend included

Amplify Your Sharing

Many sharers choose to amplify their efforts by partnering with a Wellness Advocate to host classes.

Why Host a doTERRA Class?

Hosting a dōTERRA class means sharing with several people at once. It's a friendly setting with education, support, and dōTERRA® product experiences, where loved ones find answers to unique wellness questions.

How Does Hosting a Class Work?

Collaborate with your Wellness Advocate to decide on the class format and roles. They typically handle the educational and necessary components, plus help with invites and setting the mood. Together, you ensure guests have a meaningful experience and find wellness solutions.

Commit to Host!

Coordinate with your Wellness Advocate on the date and time of your first class. Note your expectations and share them for additional support.

Additional Support and Resources




Class Planner:

A worksheet to guide new Wellness Advocates through preparing for their first three classes



LIVE Guide:

Lead by example by living the dōTERRA lifestyle. Conduct a Wellness Consult and maximize your wholesale membership benefits.



Sharing is rewarding! As you continue to empower others with naturally sourced solutions, you empower yourself.



